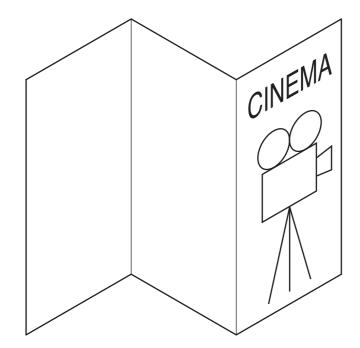
Section A

Answer all questions in this section.

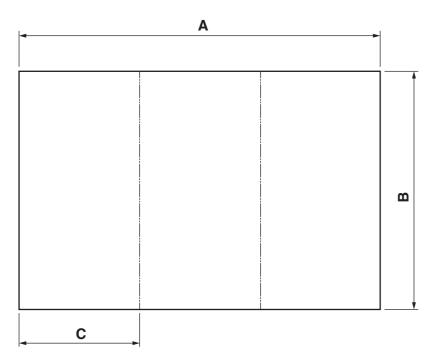
A1 A cinema leaflet is shown below.



Standard card sizes			
A2	594 x 420		
А3	420 x 297		
A4	297 x 210		

The leaflet is made from a folded piece of standard size A4 card.

The unfolded A4 card is shown below.



(a) Complete the dimensions in the table below.

Din	nension A	Dimension B	Dimension C

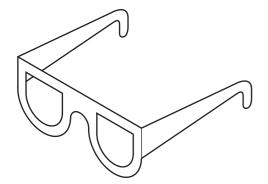
0445/22 May/June 2018 1 hour DC (KN/SW) 146124/2

Centre Number Candidate Number

[3]

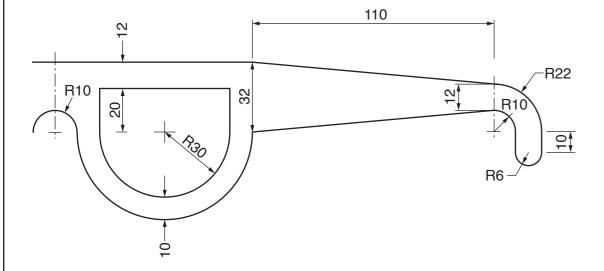
(b) Part of the logo on the front cover of the cinema leaflet is shown below. Complete the logo by adding the missing ellipse. [7] Candidate Surname Other Names [Turn over

A2 A pair of 3D cinema spectacles are shown below.



The 3D spectacles are made from one piece of thin card.

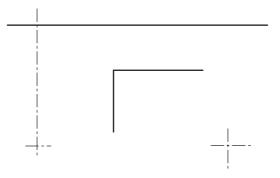
One half of the net for the spectacles is shown below.



(a) State two pieces of anthropometric data used in the design of the 3D spectacles.

I		

(b) In the space below complete the full size drawing of one half of the spectacles.



The method should **not** require the use of glue.

A3

In the space below show a method of making the two arms adjustable to fit a range of different head sizes.	

[11]

[2]

0445/22 © UCLES 2018

May/June 2018

1 hour

